Washtenaw Community College

Office of Human Resource Management

EMPLOYEE DATA ENTRY INFORMATION FORM

Welcome to Washtenaw Community College!
Please take a few minutes to complete the information below for entry into our system.

(Please Print)

NAME: _____
First Name *Middle Initial* *Last Name*

ADDRESS: _____ Apt. _____
Street

_____
City *State* *Zip Code* *County*

PHONE NUMBER (_____) _____ **CELL PHONE** (_____) _____

SOCIAL SECURITY # _____-_____-_____ **DATE OF BIRTH:** _____/_____/_____

SEX: ____Male ____Female **US CITIZEN:** ____Yes ____No ____ Other _____

ETHNICITY

__American Indian or Alaskan Native __Asian __Black or African American

__Native Hawaiian or Other Pacific Islander __White __ Two or more races

Are you Hispanic or Latino? ___Yes ___No

VETERANS

___ Vietnam Veteran Only __Both Vietnam/Other Protected Veteran __Other Protected Veteran Only ___Not Applicable

Are you retired through MPSERS? ____Yes ____No

Emergency Contact Information

Name_____ Relationship_____

Address_____ City _____ State _____ Zip _____

Phone Number (_____)_____ Cell Phone (_____) _____

Form W-4 (2013)

Purpose. Complete Form W-4 so that your employer can withhold the correct federal income tax from your pay. Consider completing a new Form W-4 each year and when your personal or financial situation changes.

Exemption from withholding. If you are exempt, complete **only** lines 1, 2, 3, 4, and 7 and sign the form to validate it. Your exemption for 2013 expires February 17, 2014. See Pub. 505, Tax Withholding and Estimated Tax.

Note. If another person can claim you as a dependent on his or her tax return, you cannot claim exemption from withholding if your income exceeds $1,000 and includes more than $350 of unearned income (for example, interest and dividends).

Basic instructions. If you are not exempt, complete the **Personal Allowances Worksheet** below. The worksheets on page 2 further adjust your withholding allowances based on itemized deductions, certain credits, adjustments to income, or two-earners/multiple jobs situations.

Complete all worksheets that apply. However, you may claim fewer (or zero) allowances. For regular wages, withholding must be based on allowances you claimed and may not be a flat amount or percentage of wages.

Head of household. Generally, you can claim head of household filing status on your tax return only if you are unmarried and pay more than 50% of the costs of keeping up a home for yourself and your dependent(s) or other qualifying individuals. See Pub. 501, Exemptions, Standard Deduction, and Filing Information, for information.

Tax credits. You can take projected tax credits into account in figuring your allowable number of withholding allowances. Credits for child or dependent care expenses and the child tax credit may be claimed using the **Personal Allowances Worksheet** below. See Pub. 505 for information on converting your other credits into withholding allowances.

Nonwage income. If you have a large amount of nonwage income, such as interest or dividends, consider making estimated tax payments using Form 1040-ES, Estimated Tax for Individuals. Otherwise, you may owe additional tax. If you have pension or annuity income, see Pub. 505 to find out if you should adjust your withholding on Form W-4 or W-4P.

Two earners or multiple jobs. If you have a working spouse or more than one job, figure the total number of allowances you are entitled to claim on all jobs using worksheets from only one Form W-4. Your withholding usually will be most accurate when all allowances are claimed on the Form W-4 for the highest paying job and zero allowances are claimed on the others. See Pub. 505 for details.

Nonresident alien. If you are a nonresident alien, see Notice 1392, Supplemental Form W-4 Instructions for Nonresident Aliens, before completing this form.

Check your withholding. After your Form W-4 takes effect, use Pub. 505 to see how the amount you are having withheld compares to your projected total tax for 2013. See Pub. 505, especially if your earnings exceed $130,000 (Single) or $180,000 (Married).

Future developments. Information about any future developments affecting Form W-4 (such as legislation enacted after we release it) will be posted at *www.irs.gov/w4*.

Personal Allowances Worksheet (Keep for your records.)

A Enter "1" for **yourself** if no one else can claim you as a dependent . . . . . A _____

B Enter "1" if:
- You are single and have only one job; or
- You are married, have only one job, and your spouse does not work; or
- Your wages from a second job or your spouse's wages (or the total of both) are $1,500 or less.

. . . B _____

C Enter "1" for your **spouse.** But, you may choose to enter "-0-" if you are married and have either a working spouse or more than one job. (Entering "-0-" may help you avoid having too little tax withheld.) . . . . . C _____

D Enter number of **dependents** (other than your spouse or yourself) you will claim on your tax return . . . . . D _____

E Enter "1" if you will file as **head of household** on your tax return (see conditions under **Head of household** above) . . E _____

F Enter "1" if you have at least $1,900 of **child or dependent care expenses** for which you plan to claim a credit . . . F _____
(**Note.** Do **not** include child support payments. See Pub. 503, Child and Dependent Care Expenses, for details.)

G **Child Tax Credit** (including additional child tax credit). See Pub. 972, Child Tax Credit, for more information.
- If your total income will be less than $65,000 ($95,000 if married), enter "2" for each eligible child; then **less** "1" if you have three to six eligible children or **less** "2" if you have seven or more eligible children.
- If your total income will be between $65,000 and $84,000 ($95,000 and $119,000 if married), enter "1" for each eligible child . . . G _____

H Add lines A through G and enter total here. (**Note.** This may be different from the number of exemptions you claim on your tax return.) ► H _____

For accuracy, **complete all worksheets that apply.**
- If you plan to **itemize** or **claim adjustments to income** and want to reduce your withholding, see the **Deductions and Adjustments Worksheet** on page 2.
- If you are **single and have more than one job** or are **married and you and your spouse both work** and the combined earnings from all jobs exceed $40,000 ($10,000 if married), see the **Two-Earners/Multiple Jobs Worksheet** on page 2 to avoid having too little tax withheld.
- If **neither** of the above situations applies, **stop here** and enter the number from line H on line 5 of Form W-4 below.

---------- **Separate here and give Form W-4 to your employer. Keep the top part for your records.** ----------

Form **W-4**
Department of the Treasury
Internal Revenue Service

Employee's Withholding Allowance Certificate

► **Whether you are entitled to claim a certain number of allowances or exemption from withholding is subject to review by the IRS. Your employer may be required to send a copy of this form to the IRS.**

OMB No. 1545-0074
2013

1 Your first name and middle initial	Last name	2 **Your social security number**
Home address (number and street or rural route)	3 ☐ Single ☐ Married ☐ Married, but withhold at higher Single rate. **Note.** If married, but legally separated, or spouse is a nonresident alien, check the "Single" box.	
City or town, state, and ZIP code	4 **If your last name differs from that shown on your social security card, check here. You must call 1-800-772-1213 for a replacement card.** ► ☐	

5 Total number of allowances you are claiming (from line **H** above **or** from the applicable worksheet on page 2) | 5 |

6 Additional amount, if any, you want withheld from each paycheck . . . . . | 6 | $

7 I claim exemption from withholding for 2013, and I certify that I meet **both** of the following conditions for exemption.
- Last year I had a right to a refund of **all** federal income tax withheld because I had **no** tax liability, **and**
- This year I expect a refund of **all** federal income tax withheld because I expect to have **no** tax liability.

If you meet both conditions, write "Exempt" here . . . . . ► | 7 |

Under penalties of perjury, I declare that I have examined this certificate and, to the best of my knowledge and belief, it is true, correct, and complete.

Employee's signature
(This form is not valid unless you sign it.) ► **Date** ►

8 Employer's name and address (Employer: Complete lines 8 and 10 only if sending to the IRS.)	9 Office code (optional)	10 Employer identification number (EIN)

For Privacy Act and Paperwork Reduction Act Notice, see page 2.

Cat. No. 10220Q Form **W-4** (2013)

MI-W4

(Rev. 8-08)

EMPLOYEE'S MICHIGAN WITHHOLDING EXEMPTION CERTIFICATE
STATE OF MICHIGAN - DEPARTMENT OF TREASURY

This certificate is for Michigan income tax withholding purposes only. You must file a revised form within 10 days if your exemptions decrease or your residency status changes from nonresident to resident. Read instructions below before completing this form.

Issued under P.A. 281 of 1967.

▶ 1. Social Security Number	▶ 2. Date of Birth
▶ 3. Type or Print Your First Name, Middle Initial and Last Name	4. Driver License Number
Home Address (No., Street, P.O. Box or Rural Route)	▶ 5. Are you a new employee? ☐ Yes If Yes, enter date of hire . . . . ☐ No
City or Town / State / ZIP Code	

6. Enter the number of personal and dependent exemptions you are claiming ..... ▶ 6. ☐

7. Additional amount you want deducted from each pay (if employer agrees) ..... 7. $ .00

8. I claim exemption from withholding because (does not apply to nonresident members of flow-through entities - see instructions):
   a. ☐ A Michigan income tax liability is not expected this year.
   b. ☐ Wages are exempt from withholding. Explain: _____
   c. ☐ Permanent home (domicile) is located in the following Renaissance Zone: _____

EMPLOYEE:
If you fail or refuse to file this form, your employer must withhold Michigan income tax from your wages without allowance for any exemptions. Keep a copy of this form for your records.

INSTRUCTIONS TO EMPLOYER:
Employers must report all new hires to the State of Michigan. Keep a copy of this certificate with your records. If the employee claims 10 or more personal and dependent exemptions or claims a status exempting the employee from withholding, you must file their original MI-W4 form with the Michigan Department of Treasury. Mail to: New Hire Operations Center, P.O. Box 85010; Lansing, MI 48908-5010.

Under penalty of perjury, I certify that the number of withholding exemptions claimed on this certificate does not exceed the number to which I am entitled. If claiming exemption from withholding, I certify that I anticipate that I will not incur a Michigan income tax liability for this year.

9. Employee's Signature	▶ Date

Employer: Complete lines 10 and 11 before sending to the Michigan Department of Treasury.

10. Employer's Name, Address, Phone No. and Name of Contact Person

▶ 11. Federal Employer Identification Number

INSTRUCTIONS TO EMPLOYEE

You must submit a Michigan withholding exemption certificate (form MI-W4) to your employer on or before the date that employment begins. If you fail or refuse to submit this certificate, your employer must withhold tax from your compensation without allowance for any exemptions. Your employer is required to notify the Michigan Department of Treasury if you have claimed 10 or more personal and dependent exemptions or claimed a status which exempts you from withholding.

You MUST file a new MI-W4 within 10 days if your residency status changes or if your exemptions decrease because: a) your spouse, for whom you have been claiming an exemption, is divorced or legally separated from you or claims his/her own exemption(s) on a separate certificate, or b) a dependent must be dropped for federal purposes.

Line 5: If you check "Yes," enter your date of hire (mo/day/year).

Line 6: Personal and dependent exemptions. The total number of exemptions you claim on the MI-W4 may not exceed the number of exemptions you are entitled to claim when you file your Michigan individual income tax return.

If you are married and you and your spouse are both employed, you both may not claim the same exemptions with each of your employers.

If you hold more than one job, you may not claim the same exemptions with more than one employer. If you claim the same exemptions at more than one job, your tax will be under withheld.

Line 7: You may designate additional withholding if you expect to owe more than the amount withheld.

Line 8: You may claim exemption from Michigan income tax withholding ONLY if you do not anticipate a Michigan income tax liability for the current year because all of the following exist: a) your employment is less than full time, b) your personal and dependent exemption allowance exceeds your annual compensation, c) you claimed exemption from federal withholding, d) you did not incur a Michigan income tax liability for the previous year. You may also claim exemption if your permanent home (domicile) is located in a Renaissance Zone. Members of flow-through entities may not claim exemption from nonresident flow-through withholding. For more information on Renaissance Zones call the Michigan Tele-Help System, 1-800-827-4000. Full-time students that do not satisfy all of the above requirements cannot claim exempt status.

Web Site
Visit the Treasury Web site at:
www.michigan.gov/businesstax

Washtenaw Community College

Agreement Regarding Access to Information, Confidentiality, Use of Software and Ownership of Developed Software (STAFF, OTHER THAN FACULTY)

I understand and acknowledge that, as an employee of the College, I have been given access to information that is proprietary, confidential, and private to the College and to employees, students, and other individuals.

I understand that disclosure of that information to any person is forbidden, unless that person is a member of the College staff with a legitimate need to know in the conduct of their official duties. I agree that I will not use any such information in any form for any purpose other than the legitimate business purposes of the College.

I understand that it is unlawful to copy for personal use any software licensed to the College for institutional purposes.

I understand that copies of College data, software, databases, or any subsidiary files are not permitted to be in the personal possession of College employees, except in the course of performance of College-assigned job duties.

I understand that any software, including but not limited to databases, web pages, programs, and scripts developed or modified by me in the course of my employment by the College are the property of the College. I agree that I will promptly disclose to my supervisor and fully document any software which I develop or modify.

I understand that violation of any of these principles and use of information for any purpose other than the legitimate business of the College may result in disciplinary action up to and including termination of my employment. I also understand that any unauthorized use of software or data may result in civil or criminal charges files against me.

_____
Date

_____
Signature

_____
Printed Name

Directions for Enrolling in Payroll Direct Deposit:

Before you enroll in Direct Deposit of your pay online, please have the following information ready:

- **Your WCC net ID and password.**
  If you do not have a WCC net ID and password, go to this website: https://www.wccnet.edu/services/account/ to obtain them.
  Please note: If you have problems logging into MyWCC or have password questions, Contact the Computer and Information Technology Help Desk at 734-973-3456.
- **Routing number, account number, and account type for the account or accounts you wish to have your pay deposited into**

Then, follow these steps:

1. Log into MyWCC with your netID and password

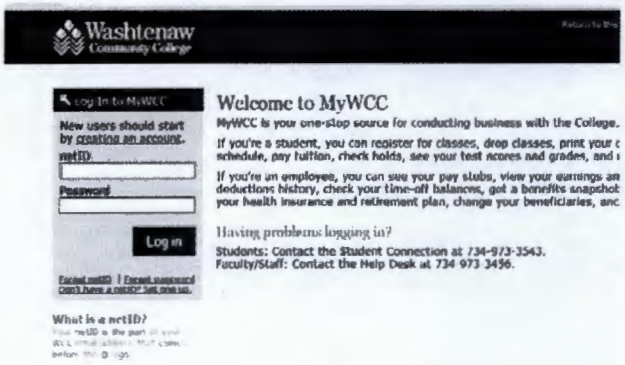

2. Click on the "Employee" tab

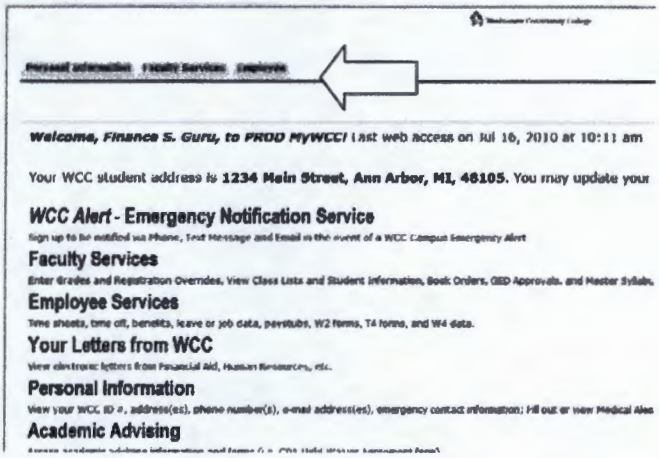

3. Click on ""Payroll Direct Deposit"

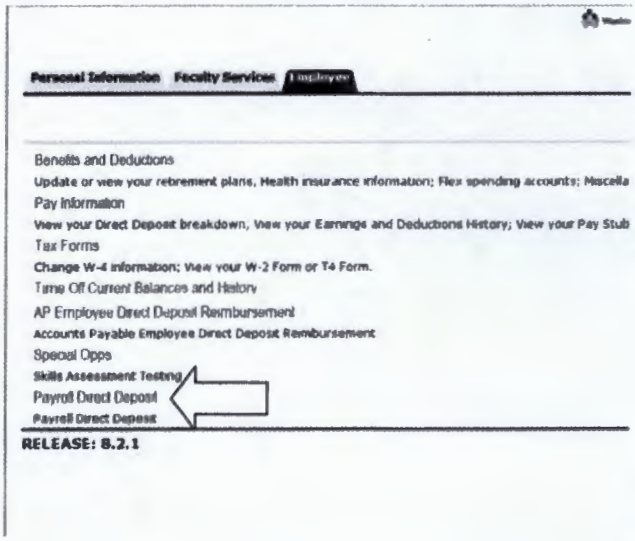

4. Select the option that applies to your situation

There are demonstration videos available for you to watch before you start entering your information, if you wish. You can access them by clicking the "View Tutorial" link next to each option in the list.

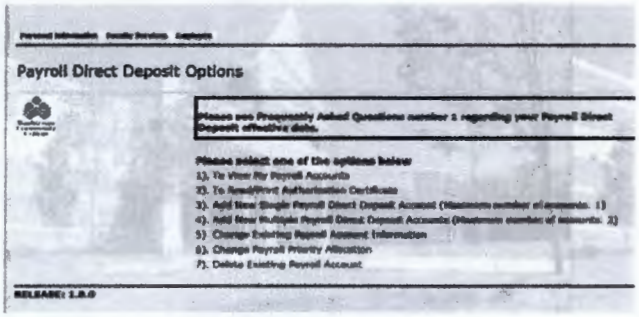

Enter your financial information into the required fields.

Turn this sheet over for a list of Frequently Asked Questions about Payroll Direct Deposit enrollment.

Washtenaw Community College

Frequently Asked Questions:
Self Service Payroll Direct Deposit Enrollment

1. ***How long does it take to start or stop my direct deposit online?***

If you enter your banking information accurately 2-3 business days before your scheduled pay date, the change you wish to make will take effect for that pay date.

Please contact the Payroll Office at 734.973.3597 or by email at pay@wccnet.edu for further explanation or clarification.

2. ***When will my direct deposit funds be available?***

Your funds will be available on payday as soon as your financial institution has posted the information to your account.

3. ***Can I direct deposit part of my pay and receive a check for the remainder***?

No. If you sign up for direct deposit, you must direct deposit your entire paycheck. You may select up to two accounts at U.S. financial institutions.

4. ***Can I sign up for more than one direct deposit account?***

Yes. You may select up to two accounts at U.S. financial institutions.

5. ***If I sign up for payroll direct deposit into two accounts how do I designate how much goes into each account?***

One account will receive a specific dollar amount. The other account will receive the remainder, or net amount of your pay.

6. ***If I sign up for payroll direct deposit into two accounts, can one account receive a percentage of and the other receive the remainder of my paycheck?***

No. One account must receive a specific dollar amount. The other account will receive the remainder, or net amount of your pay.

7. ***Can I direct deposit my pay into an account other than savings or checking (i.e. X-Mas Club or loans)?***

No. WCC can only deposit funds into a Savings or Checking account.

8. ***Who should I call if I have additional questions about online payroll Direct Deposit enrollment?***

Contact the Payroll Office via phone at 734.973.3597 or by email at pay@wccnet.edu for assistance.

Turn this sheet over for directions on how to enroll in Payroll Direct Deposit.

Employment Eligibility Verification

Department of Homeland Security
U.S. Citizenship and Immigration Services

USCIS
Form I-9
OMB No. 1615-0047
Expires 03/31/2016

▶START HERE. Read instructions carefully before completing this form. The instructions must be available during completion of this form.

ANTI-DISCRIMINATION NOTICE: It is illegal to discriminate against work-authorized individuals. Employers **CANNOT** specify which document(s) they will accept from an employee. The refusal to hire an individual because the documentation presented has a future expiration date may also constitute illegal discrimination.

Section 1. Employee Information and Attestation *(Employees must complete and sign Section 1 of Form I-9 no later than the **first day of employment**, but not before accepting a job offer.)*

Last Name *(Family Name)*	First Name *(Given Name)*	Middle Initial	Other Names Used *(if any)*

Address *(Street Number and Name)*	Apt. Number	City or Town	State	Zip Code

Date of Birth *(mm/dd/yyyy)*	U.S. Social Security Number	E-mail Address	Telephone Number
	☐☐☐-☐☐-☐☐☐☐		

I am aware that federal law provides for imprisonment and/or fines for false statements or use of false documents in connection with the completion of this form.

I attest, under penalty of perjury, that I am (check one of the following):

☐ A citizen of the United States

☐ A noncitizen national of the United States *(See instructions)*

☐ A lawful permanent resident (Alien Registration Number/USCIS Number): _____

☐ An alien authorized to work until (expiration date, if applicable, mm/dd/yyyy) _____. Some aliens may write "N/A" in this field. *(See instructions)*

*For aliens authorized to work, provide your Alien Registration Number/USCIS Number **OR** Form I-94 Admission Number:*

1. Alien Registration Number/USCIS Number: _____

OR

2. Form I-94 Admission Number: _____

If you obtained your admission number from CBP in connection with your arrival in the United States, include the following:

Foreign Passport Number: _____

Country of Issuance: _____

Some aliens may write "N/A" on the Foreign Passport Number and Country of Issuance fields. (*See instructions*)

3-D Barcode
Do Not Write in This Space

Signature of Employee:	Date *(mm/dd/yyyy)*:

Preparer and/or Translator Certification *(To be completed and signed if Section 1 is prepared by a person other than the employee.)*

I attest, under penalty of perjury, that I have assisted in the completion of this form and that to the best of my knowledge the information is true and correct.

Signature of Preparer or Translator:	Date *(mm/dd/yyyy)*:

Last Name *(Family Name)*	First Name *(Given Name)*

Address *(Street Number and Name)*	City or Town	State	Zip Code

STOP ***Employer Completes Next Page*** STOP

Section 2. Employer or Authorized Representative Review and Verification

(Employers or their authorized representative must complete and sign Section 2 within 3 business days of the employee's first day of employment. You must physically examine one document from List A OR examine a combination of one document from List B and one document from List C as listed on the "Lists of Acceptable Documents" on the next page of this form. For each document you review, record the following information: document title, issuing authority, document number, and expiration date, if any.)

Employee Last Name, First Name and Middle Initial from Section 1:

List A Identity and Employment Authorization	OR	List B Identity	AND	List C Employment Authorization
Document Title:		Document Title:		Document Title:
Issuing Authority:		Issuing Authority:		Issuing Authority:
Document Number:		Document Number:		Document Number:
Expiration Date *(if any)(mm/dd/yyyy)*:		Expiration Date *(if any)(mm/dd/yyyy)*:		Expiration Date *(if any)(mm/dd/yyyy)*:
Document Title:				
Issuing Authority:				
Document Number:				
Expiration Date *(if any)(mm/dd/yyyy)*:				
Document Title:				
Issuing Authority:				
Document Number:				
Expiration Date *(if any)(mm/dd/yyyy)*:				

3-D Barcode
Do Not Write in This Space

Certification

I attest, under penalty of perjury, that (1) I have examined the document(s) presented by the above-named employee, (2) the above-listed document(s) appear to be genuine and to relate to the employee named, and (3) to the best of my knowledge the employee is authorized to work in the United States.

The employee's first day of employment *(mm/dd/yyyy)*: _____ *(See instructions for exemptions.)*

Signature of Employer or Authorized Representative	Date *(mm/dd/yyyy)*	Title of Employer or Authorized Representative

Last Name *(Family Name)*	First Name *(Given Name)*	Employer's Business or Organization Name
		Washtenaw Community College

Employer's Business or Organization Address *(Street Number and Name)*	City or Town	State	Zip Code
4800 E. Huron River Drive	Ann Arbor	MI	48105

Section 3. Reverification and Rehires *(To be completed and signed by employer or authorized representative.)*

A. New Name *(if applicable)* Last Name *(Family Name)*	First Name *(Given Name)*	Middle Initial	**B.** Date of Rehire *(if applicable) (mm/dd/yyyy)*:

C. If employee's previous grant of employment authorization has expired, provide the information for the document from List A or List C the employee presented that establishes current employment authorization in the space provided below.

Document Title:	Document Number:	Expiration Date *(if any)(mm/dd/yyyy)*:

I attest, under penalty of perjury, that to the best of my knowledge, this employee is authorized to work in the United States, and if the employee presented document(s), the document(s) I have examined appear to be genuine and to relate to the individual.

Signature of Employer or Authorized Representative:	Date *(mm/dd/yyyy)*:	Print Name of Employer or Authorized Representative:

LISTS OF ACCEPTABLE DOCUMENTS
All documents must be UNEXPIRED

Employees may present one selection from List A
or a combination of one selection from List B and one selection from List C.

LIST A Documents that Establish Both Identity and Employment Authorization	OR	LIST B Documents that Establish Identity	AND	LIST C Documents that Establish Employment Authorization
1. U.S. Passport or U.S. Passport Card		**1.** Driver's license or ID card issued by a State or outlying possession of the United States provided it contains a photograph or information such as name, date of birth, gender, height, eye color, and address		**1.** A Social Security Account Number card, unless the card includes one of the following restrictions: (1) NOT VALID FOR EMPLOYMENT (2) VALID FOR WORK ONLY WITH INS AUTHORIZATION (3) VALID FOR WORK ONLY WITH DHS AUTHORIZATION
2. Permanent Resident Card or Alien Registration Receipt Card (Form I-551)		**2.** ID card issued by federal, state or local government agencies or entities, provided it contains a photograph or information such as name, date of birth, gender, height, eye color, and address		**2.** Certification of Birth Abroad issued by the Department of State (Form FS-545)
3. Foreign passport that contains a temporary I-551 stamp or temporary I-551 printed notation on a machine-readable immigrant visa		**3.** School ID card with a photograph		**3.** Certification of Report of Birth issued by the Department of State (Form DS-1350)
4. Employment Authorization Document that contains a photograph (Form I-766)		**4.** Voter's registration card		**4.** Original or certified copy of birth certificate issued by a State, county, municipal authority, or territory of the United States bearing an official seal
5. For a nonimmigrant alien authorized to work for a specific employer because of his or her status: **a.** Foreign passport; and **b.** Form I-94 or Form I-94A that has the following: (1) The same name as the passport; and (2) An endorsement of the alien's nonimmigrant status as long as that period of endorsement has not yet expired and the proposed employment is not in conflict with any restrictions or limitations identified on the form.		**5.** U.S. Military card or draft record		**5.** Native American tribal document
		6. Military dependent's ID card		**6.** U.S. Citizen ID Card (Form I-197)
		7. U.S. Coast Guard Merchant Mariner Card		**7.** Identification Card for Use of Resident Citizen in the United States (Form I-179)
		8. Native American tribal document		**8.** Employment authorization document issued by the Department of Homeland Security
		9. Driver's license issued by a Canadian government authority		
6. Passport from the Federated States of Micronesia (FSM) or the Republic of the Marshall Islands (RMI) with Form I-94 or Form I-94A indicating nonimmigrant admission under the Compact of Free Association Between the United States and the FSM or RMI		**For persons under age 18 who are unable to present a document listed above:** **10.** School record or report card **11.** Clinic, doctor, or hospital record **12.** Day-care or nursery school record		

Illustrations of many of these documents appear in Part 8 of the Handbook for Employers (M-274).

Refer to Section 2 of the instructions, titled "Employer or Authorized Representative Review and Verification," for more information about acceptable receipts.